COMISIÓN INTERAMERICANA DEL ATÚN TROPICAL INTER-AMERICAN TROPICAL TUNA COMMISSION

WORKING GROUP ON BYCATCH 5TH MEETING

BUSAN, KOREA 24 JUNE 2006

DOCUMENT BWG-5-04

THE SEA TURTLE BYCATCH MITIGATION PROGRAM FOR THE COASTAL LONGLINE FLEETS AND PRELIMINARY RESULTS OF CIRCLE HOOK EXPERIMENTS

This paper provides a brief description of the regional program to reduce incidental mortality of sea turtles in the eastern Pacific. The participants in the program are listed in the Appendix.

1. DESCRIPTION OF THE PROBLEM

All leatherback and most loggerhead turtle nesting populations have been declining for many years in their nesting areas of the Pacific, and incidental mortality in fisheries is believed to be one of the leading causes. The main exception are some Japanese loggerhead nesting beaches that have seen several years of increases, but other beaches in Japan, and the Australian ones, have been steadily declining.

A program was started in Ecuador in 2003, and expanded to many other Pacific coast countries in 2004 and 2005. Currently the program is (1) active in Peru, Ecuador, Colombia, Panama, Costa Rica, El Salvador and Guatemala; (2) in development en Nicaragua and in Mexico.

2. PROGRAM ACTIVITIES

2.1. Hook exchanges

One of the main goals of the program is to allow the fishers to test the fishing characteristics of circle hooks, an alternative technology tested by US NOAA researchers in other regions. To achieve this goal a program to exchange the traditional J-type hooks or tuna hooks with circle hooks was started in the two major longline fisheries in the region, which target dorado (*Coryphaena hippurus*) and tunas, billfishes, and sharks (TBS), respectively. Most of the data obtained come from the TBS fishery. During the first year of the program, the fishers tested circle hook sizes 16/0 and 18/0, but the larger hook was not accepted by the fishers because it requires larger bait, and because of lower catch rates. So the main comparison in Peru and Ecuador became J hooks *vs.* 16/0 circle hooks, and the replacements became only of J hooks by C16/0 hooks in 2005. In the Central American countries, some fisheries were already using circle hooks sizes 14/0 and 15/0, but some boat owners expressed interest in testing C16/0 hooks. As we had no information on the hooking rates of turtles in this region, and a larger hook should have a lower hooking rate than a smaller one, we placed observers, and exchanged circle hooks for larger circle hooks if the fishers were willing. Not all the data have yet been included in a database, and the results here only pertain to those that have. Participants are in the process of completing the data entry process.

2.2. Distribution of de-hookers

The distribution of these tools, and training in techniques to de-hook and release turtles, has continued throughout the region. Workshops are taking place regularly in all countries involved.

2.3. Observer trips and sampling effort

Initially, and on the basis of the experience in Peru and Ecuador, the fisheries were separated into a dorado fishery and a fishery that targets primarily tunas, billfishes, and sharks. Based on this, the observer trips were assigned to one of those classes. However, the fisheries in Central America show different

characteristics: there are mixed trips, targeting for instance tunas in some sets and dorado in others, with exactly the same gear. A total of 391 fishing trips, yielding data for 916,191 hooks, have been observed since the beginning of the program for all participating countries.

3. HOOKING RATES OF TURTLES IN THE TBS FISHERIES

Figure 1 shows the observed hooking rates in the preliminary database. These data have not been subject to strict quality controls yet, and should be treated as provisional. The most important feature is the consistency of the results across countries and fleets. For most fleets there are data for only one year, but in few cases there are data for two years. The case with most data points is the Ecuadorian TBS fishery, which shows a very large inter-annual variability: the rates in 2005 (Y2) were several times higher than in 2004 (Y1). It is extremely unlikely that this reflects a change in turtle abundance, so the increase is probably a reflection of changes in fishing grounds or in other variables that we are investigating. It is evident that we need a significant series of annual estimates to produce a solid idea of the average levels of mortality. The rates increased for both J and circle hooks, but the difference between hooking rates is even larger in 2005 than in 2004. While in 2004 the 16/0 circle hooks caught around 40% fewer turtles than the J hooks, in 2005 the reduction was around 60%, with a sample size that was almost three times greater than in 2004.

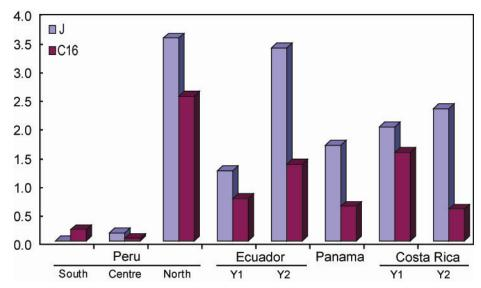


FIGURE 1. Sea turtles per 1000 hooks – TBS fisheries

Except for southern Peru, there are consistent reductions in sea turtle hooking rates comparing the control J hooks with the 16/0 circle hooks. Confidence intervals and statistical tests will be calculated after the full revision of the databases.

4. HOOKING RATES IN THE DORADO FISHERIES

In this case, the comparison is between control J hooks (smaller than the J hooks from the TBS fisheries) and circle hooks sizes 15/0, 14/0, and smaller (Figure 2). In central and southern Peru the C14 hooks did not perform as well as J hooks, and in central Peru J hooks performed slightly better than C15 hooks. In the other areas the reductions in the hooking rate with circle hooks are promising.

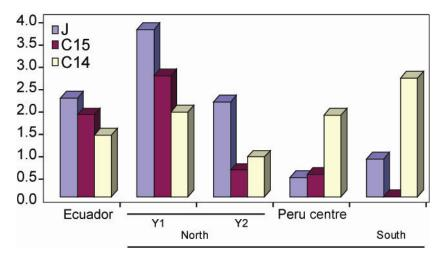


FIGURE 2. Sea turtles per 1000 hooks – dorado fisheries

5. HOOKING LOCATIONS

In all fisheries there are considerable reductions in the proportion of hookings which are considered "bad" (hooks lodging in the esophagus or other areas detrimental to the turtles). Turtles with "bad" hookings have lower probability of post-hooking survival. The percentages of such "bad" hookings, pooled across countries are:

	J hooks	C14	C15	C16
TBS fishery	59%			41%
Dorado fishery	53%	15%	14%	

6. TARGET SPECIES HOOKING RATES IN THE TBS FISHERIES

The hooking rates for target species with circle hooks have been quite similar to those of the the control J hooks (Figure 3).

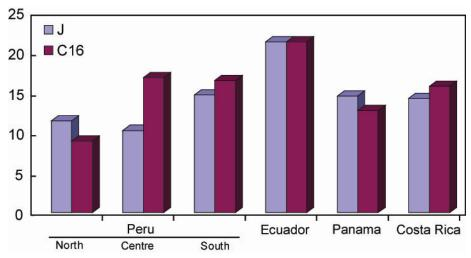


FIGURE 3. Hooking rates of target species per 1000 hooks – TBS fisheries

7. DATABASE AND DATA QUALITY CONTROL

After initiating the observer programs, the next task was to enter, organize, and standardize the data from all the participating countries. A database program was prepared, including all observer forms, entry data programs, queries, etc. The program was sent to all countries and a week-long training session was held

for all participants. During the training an general review of the data collection system took place, and improvements were made in many sections. After the training, the programs started entering the data in a common format database.

Following the training, time was dedicated to the data editing process, and the quality controls needed to ensure the statistical quality of the results. Summaries of data were prepared, and the results were interpreted with the participants in each country. Especially important was the understanding of the similarities and differences between fisheries with respect to gear, mode of operation, etc. The final results will be presented when all databases are finalized.

8. FUTURE WORK

In June 2006, a meeting of all participants in the program will take place in Costa Rica. The objectives of the meeting are to: (1) standardize data collection and handling of databases across the region; (2) improve data quality controls, and increase consistency; (3) compare results from the different countries and fleets on the revised databases; (4) organize research groups to further process and publish the results obtained; (5) identify factors leading to sea turtle mortality, and develop approaches to mitigate the impact of those factors; (6) develop a regional protocol for the handling, de-hooking, and release of sea turtles; (7) develop a research program to continue experiments with mitigation measures; (8) develop an implementation program to promote the adoption of gear and procedures to reduce sea turtle mortality in cooperation with the respective government agencies and regional organizations; and (9) continue the professional development of the participating scientists from the region. The objective is to find a solution that allows the continuation of the fisheries without endangering the sea turtle populations.

APPENDIX

PARTICIPANTS

Peru (WWF Peru Program):				
Michael Valqui – WWF Peru (country manager)	Joanna Alfaro – Pro-Delphinus			
Nelly de Paz – ACOREMA	Mariela Pajuelo – Pro-Delphinus			
Amado García Cruz – WWF Peru				
Ecuador (Overseas Fisheries Cooperation Foundation Program):				
Takahisa Mituhasi – OFCF	Manuel Parrales – Programa Regional, OFCF			
Erick Largacha – IATTC	Vanessa Velásquez – Programa Regional, OFCF			
Liliana Rendón – Programa Regional, OFCF				
Colombia (WWF Colombia Program):				
Luís Zapata – WWF Colombia	Lilian Barreto – WWF Colombia			
Panama (WWF Central America Program):				
Lucas Pacheco – WWF CA				
Costa Rica (WWF Central America Program):				
Moises Mug - WWF CA	Álvaro Segura - WWF CA			
El Salvador				
Sonia Salavarría – Centro de Desarrollo Pesquero	Arturo Siu - CENDEPESCA			
Guatemala:				
Erick Villagrán – UNIPESCA	Mario Jolón - Pro-BIOMA			
Ruben López – UNIPESCA	Regina Sánchez – Pro-BIOMA			
Sara Pérez – WWF Central America	-			
Nicaragua, Mexico:				
In early stages of organization				
USA				
NOAA – Fisheries				
Charles Bergman	Yonat Swimmer			
Christofer Boggs	John Watson			
Jeffrey Seminoff				

COOPERATING INSTITUTIONS AND AGENCIES IN LATIN AMERICA

ASOEXPEBLA – Fish Exporters Association (Ecuador) – Ing. Guillermo Morán

World Wildlife Fund – USA, Peru, Colombia, Central America

FENACOPEC – National Federation of Fishers Cooperatives (Ecuador) – Lic. Gabriela Cruz

Undersecretariat of Fisheries Resources, Ecuador – Ing. Luis Torres

Defenders of Wildlife, Mexico

The Ocean Conservancy - USA

State Department - USA

National Federation of Fishers from Peru – FIUPAP, Federación de integración y unificación de los pescadores artesanales del Perú – Peru

Fishers Education Center – Paita, Peru

Fishers School – Manta, Ecuador

Polytechnic School of the Littoral – Santa Elena, Ecuador

PROBECUADOR - Observer Program of Ecuador